

鷹美(國際)控股有限公司\*

**EAGLE NICE** (INTERNATIONAL) HOLDINGS LIMITED

(Incorporated in the Cayman Islands with limited liability) (於開曼群島註冊成立之有限公司) (Stock Code 股份代號: 02368)

# 環境、社會及管治報告 ENVIRONMENTAL, SOCIAL AND GOVERNANCE REPORT







## **Table of Contents**

Sect	ion i introduction of inis keport	
1.1	Foreword	2
1.1.2	Basis of Report Compilation	2
1.3	Reporting Period and Scope	2
Sect	ion 2 Communication with Stakeholders	
2.0	Communication with Stakeholders	2
Sect	ion 3 Environmental, Social and Governance Performance	
3.1	Environmental	3
3.1.1	Emissions	3
3.1.2	Use of Resources	4
3.1.3	The Environment and Natural Resources	7
3.2	Social and Governance	8
3.2.1	Employment	8
3.2.2	Health and Safety	9
3.2.3	Development and Training	10
3.2.4	Labour Standards	11
	Supply Chain Management	11
3.2.6	Product Responsibility	12
3.2.7	Anti-corruption	14
3.2.8	Contribution to the Community	15



## **Section 1 Introduction of This Report**

### 1.1 Foreword

Eagle Nice (International) Holdings Limited ("the Company") and its subsidiaries ("the Group") adheres to the vision being the best manufacturing partner with the leading sportswear brands worldwide. Since the Group's establishment in 1993, it is committed to the business philosophy of "delivering superior quality, service and value", and has been establishing long-term relationships with branded customers in favourable manner. For accomplishment of the corporate mission in "leading innovation, dedication to customers, employee empowerment, and remuneration to shareholders", in recent years the Group has been investing heavily in advanced automation equipment for enhancement of manufacturing processes, collaborating with customers in new product development and strengthening talent development and training, bringing substantial and steady profit to its shareholders.

Furthermore, in recognition of the close relationship of the corporate sustainability with the society and the environment, the Group is not only committed to complying to the international standards in product, service and technology, and is also highly concerned with environmental protection, community involvement and participation, and has incorporated the sustainability into the corporate strategy planning and daily operation for effective fulfilment of corporate social responsibility, in order to achieve the objective "sustainable development and dedication to the society".

## 1.2 Basis of Report Compilation

The content of this Environmental, Social and Governance report ("the Report") was compiled in accordance with The Environmental, Social and Governance Reporting Guide in Appendix 27 to the Rules Governing the Listing of Securities on The Stock Exchange of Hong Kong Limited, as well as the actual situation of the Company. The Report is published once every financial year.

## 1.3 Reporting Period and Scope

The Report covered the period from 1 April 2017 to 31 March 2018 for the Group's sportswear manufacturing business at the Hong Kong Headquarter and 4 factories amongst China and Indonesia:

- i. Hong Kong Headquarter
- ii. Yumei (Shantou) Garments Co., Ltd ("Yumei (Shantou)")
- iii. Maitex Co., Ltd of Huilai ("Maitex (Huilai)")
- iv. Eagle Nice (Yifeng) Garments Co., Ltd ("Eagle Nice (Yifeng)")
- v. P.T. Eagle Nice Indonesia ("Eagle Nice (Indonesia)")

#### **Section 2 Communication with Stakeholders**

## 2.0 Communication with Stakeholders

The Group convenes annual shareholders' meeting which provides an effective platform for the board of directors (the "Board") to exchange views with shareholders. In addition to the shareholders' meeting, for maintaining close relationship with customers, suppliers and other stakeholders, the Group communicates from time to time with various stakeholders and listens to their views and needs through visits, phone conference, the Group's e-mail account and customer service personnel, etc. The overall business performance of the Group is also reported annually to all investors in the Company's interim report and annual report.





## **Section 3 Environmental, Social and Governance Performance**

#### 3.1 Environmental

#### 3.1.1 Emissions

The Group is aware that emission reduction has become a highly concerned topic around the world and is therefore striving to improve environmental protection and energy saving facilities, as well as to establish system for prevention of environmental pollution.

## **Solid Waste Management**

For those solid wastes generated in the manufacturing process, the Group collected and categorized them according to the nature of the materials, such as waste paper, scrap fabrics and plastics in order to maximize the re-use of those recyclable materials.

The Group identified and stored separately for various types of solid wastes, and delivered reusable wastes to recyclers for proper disposal. All departments committed to reducing the generation of solid wastes, and had taken measures to prevent the scattering and leakage of solid wastes for minimizing environmental pollution.

The Group had established and implemented internal management procedures for handling of hazardous wastes. These wastes were centrally stored in segregated location before they were delivered to qualified recyclers for disposal. Waste identification training was provided to employees in order to reduce the risk of accidents.

During the product development phase, the Group prioritized the use of production technologies that had less adverse environmental impact and generated less wastes. Also, the Group was striving to improve its production technology and upgrade its equipment for minimizing pollution from wastes. In this reporting year, some factories procured new style of automated cutting tables which enhanced the cutting precision and reduce the generation of fabric scraps (leftover fabric). Consequently, relevant factories could reduce up to 2,000 kg of such wastes in the year.

Currently, the hazardous wastes generated from the Group's operations included waste oil, chemical containers and scrap lamps, etc. Non-hazardous wastes mainly included scrap carton boxes, rags and domestic wastes, etc.

During the reporting period, the Group demonstrated the following performance in waste discharge after implementation of emission reduction measures in various aspects. Despite the actual amount of waste generated in this reporting year higher than that in the last year, the amount of wastes amongst these two years was more or less the same after taking consideration of the generation per production unit.

		Annual emission	
Waste type		2018	2017
Hazardous waste	(ton)	1.27	0.54
Non-hazardous waste	(ton)	1,029.28	974.64
Annual production volume	(piece)	14,122,188	12,325,946
Emission intensity of hazardous waste (per production unit)	(kg/piece)	Insignificant (0.0001)	Insignificant ( < 0.0001)
Emission intensity of non-hazardous waste (per production unit)	(kg/piece)	0.07	0.08

## **Wastewater Management**

The Group ensured the normal operation of wastewater treatment and purification facilities to control the effluent not exceeding the national limit, as well as enhancement of water recyclability and reduction of wastewater discharge.

#### **Exhaust Air Management**

The Group managed the emissions of air pollutants in accordance with regulations and prohibited employees from burning within the premises those wastes such as plastics, which might generate toxic and hazardous gases. In the reporting year, some factories also installed filtering devices (such as adopting active carbons, high pressure of negative ions) along the ventilation ducts in order to assure the filtered exhaust gas in compliance with the relevant test standards of environmental authority.

## **Reduction of Greenhouse Gas (GHG) Emission**

The Group understands that business trips would increase energy consumption and hence increase GHG emission. Therefore, the Group was striving to reduce the number of business trips or number of people on trips, and to replace business trips in form of phone or video conference for reduction of GHG emission.





During the reporting period, the Group did not identify any violation of environmental legislation regarding the emissions. Since the production volume of this reporting year was higher than that of last year, the emission volume of greenhouse gases (GHG) increased accordingly. With reference to the GHG emission intensity (i.e. the volume of GHG emission per unit of production), the table below illustrated the intensities were similar amongst this year and the last year. No significant environmental impact was identified.

		Annual co	onsumption
Main Emission Sources of Greenhous	e Gases	2018	2017
Diesel consumption	(litre)	6,773	5,223
Gasoline consumption	(litre)	57,356	59,281
Power consumption by facilities	(kWh)	14,863,939	12,681,293
Annual production volume	(piece)	14,122,188	11,736,137
Total GHG emission volume (carbon dioxide equivalent)	(ton)	13,286	11,209
GHG emission Intensity (carbon dioxide equivalent)	(kg/piece)	0.94	0.96

#### 3.1.2 Use of Resources

The Group understands the limitation of resources on the Earth and therefore has implemented appropriate policies for conservation of resources.

## **Energy Conservation**

The Group requested each employee to actively participate in activities for energy conservation and emission reduction. These activities included shutting off equipment not in use and comprehensive inspection of whether all energy-consuming facilities were shut off before leaving work. In addition, the Group promoted information to employees regarding energy conservation and emission reduction, in order to support them to build up the working habits of energy conservation and environmental protection.

First priority in equipment procurement was the criteria of energy conservation and emission reduction. In addition, the Group pursued to upgrade the facilities and accessories in order to raise the utilization rate of energy. The Group was also striving to enhance and reform the production technologies for increasing productivity and material utilization rate, as well as reduction of product wastage.

Energy conservation was also reflected in the management of production processes. Unnecessary lighting would be removed after any adjustment in the production lines. Responsible department would repair or replace timely the equipment with deteriorated or aged parts which would likely increase consumption of energy. Employees were prohibited to install unauthorized energy consuming equipment for daily operation.

The utilization rate of equipment in both production and office areas were evaluated to ensure that it was reasonable and necessary to purchase, install and adopt the relevant equipment. Redundant and unnecessary equipment was consolidated to avoid unnecessary energy consumption. Whenever appropriate, solar and other renewable energy would be considered.





During the reporting period, the Group implemented the following energy conservation measures:

Operation sites	Energy conservation measures
Yumei (Shantou)	<ol> <li>Currently the entire factory has a total of around 8,000 sets of LED lighting, with new installation of 725 sets in this reporting year. There was monthly saving of around 3,108 kWh from contribution of these new installed LED lightings;</li> <li>Newly replaced energy efficient equipment (500 sets of sewing machines, 150 sets of lockstitch trimming machines with motors changed from normal to direct drive type) contributed to electricity saving of around 22000 kWh per month; and</li> <li>Continued use of solar-based street lights (totally 34 sets) contributed to saving around10 kWh per month of municipal electricity.</li> </ol>
Maitex (Huilai)	Improved power control of machinery — motors of both band knife machines and overlock machines changed to inverter type and this improvement saved around 60,000 kWh per year; and     Comprehensive use of LED lighting in replacement of traditional lights (hazardous waste) saved electricity of 35,000 kWh per month.
Eagle Nice (Yifeng)	<ol> <li>Partial replacement with most advanced sewing machines saved around 6.5% of electricity, which was around 1600 kWh per day;</li> <li>Replacement of all traditional light tubes with LED lights, and this replacement saved 20,000 kWh of electricity per month; and</li> <li>Adoption of solar energy for water heating, through which both annual consumption and saving of hot water volume were equivalent to 72,000 kWh of electricity.</li> </ol>
Eagle Nice (Indonesia)	1) Gradual replacement of malfunctioned light bulbs by LED lightings was implemented. With reference to the power rate of the traditional light bulbs used in the past (250W per set), replacement of each light bulb by LED light (power: 50W) would save around 80% of electricity.

#### **Water Conservation**

The Group designated responsible persons to manage water consumption equipment by regular cleaning, maintenance and inspection. In case of leakage or ageing of equipment and accessories identified during inspection, they would be repaired or replaced in a timely manner in order to reduce water consumption.

Capability in water conservation was the priority for procurement of water consuming facilities. In addition, the Group pursued to upgrade the facilities and accessories in order to raise water utilization and to reduce water discharge. The Group was also striving to enhance and reform the production technologies for reducing use of water. In this reporting year, some regions changed the fire service pipeline to exposed array for elimination of any unknown water leakage. Procurement of testing equipment is also planned for verifying the anti-leakage status of underground tap water supply pipeline.

Water consumption equipment in production was operated only at the working hours, and the regional switch would be closed after work and during festive holidays. Water supply facilities would be regularly inspected to avoid leakage. Whenever feasible, the Group was striving to reuse water, and to promote water conservation and raise employees' environmental awareness by posting of slogans.

During the reporting period, the Group has implemented the following measures for water conservation:

Operation sites	Water conservation measures
Yumei (Shantou)	Use of self-made water saving devices reduced 40% of the water flow rate from the taps in washrooms.
Maitex (Huilai)	<ol> <li>The original water curtain system together with four water containers of one cubic metre was discarded to reduce generation of wastewater, which achieved water saving of 4 cubic metre per day; and</li> <li>Main water supply pipe was replaced to mitigate the risk of leakage incurred from the aging of pipeline, which saved 0.5 cubic metre of fresh water every day.</li> </ol>
Eagle Nice (Yifeng)	Through reuse of treated wastewater, 300 cubic metre of water per month was reused for flushing toilets; and     Recycling of water in the water curtain system achieved the monthly saving of around 200 cubic metre of fresh water.

05



## **Resource Conservation**

In addition to the aforesaid measures adopted by factories for conservation of energy and water, employees who worked in the office area recycled and reused single-sided paper. They also minimized paper printing by e-mail communication and adoption of electronic files.

During the reporting period, the Group mainly consumed the following resources during operation:

		Total Annual Consumption	
Resources		2018	2017
Electricity	(kWh)	14,863,939	12,681,293
Water	(cubic metre)	363,006	314,912
Packaging materials (paper)	(ton)	796	770
Packaging materials (plastic)	(ton)	130	55
Annual production	(piece)	14,122,188	12,325,946

The consumption of various main resources generally increased as compared with the previous reporting year in line with the increase in production volume in this reporting year. The consumption intensities of various main resources, i.e. the magnitudes of various resource consumption per unit of production, were calculated and listed as below, which illustrated that resource utilization rates were similar amongst this year and the last year.

		Intensity of consumption per unit of production	
Resources		2018	2017
Electricity	(kWh/piece)	1.05	1.03
Water	(litre/piece)	25.70	25.55
Packaging materials (paper)	(kg/piece)	0.06	0.06
Packaging materials (plastic)	(kg/piece)	0.01	< 0.01





#### 3.1.3 The Environment and Natural Resources

The Group understands that environmental protection is concerned amongst the society and customers, and has therefore adopted green philosophy in the processes of procurement and production.

## **Green procurement**

Apart from those production materials and equipment specified by the customers, the Group was striving to procure materials which attained green certification, and were non-hazardous or natural materials. Environmentally friendly equipment was adopted whenever appropriate in the factories, for example, energy efficient machinery and air conditioners with environmentally friendly refrigerants. Equipment replacement plan would prioritize the use of high energy efficient types (such as LED lighting). In addition, the Group would maximize the procurement of consumables made of environmentally friendly materials, such as masks for wearing by employees. Through various aspects of environmental procurement, the Group aims to support energy conservation and emission reduction for minimizing the impacts to the environment.


## **Green production**

The wastewater discharged from the Group's factories was mainly derived from printing process and was domestic sewage. All wastewater was recycled and was not discharged to external environment. Wastes generated during operation were classified for collection and recycled as much as possible. For example, the Group collected waste papers and arranged recyclers for handling in order to minimize environmental pollution from waste discharge. In Eagle Nice (Yifeng), monthly reduction of around 200 kg of carton wastes was achieved through the reuse of carton boxes. Furthermore, the Group was striving to make use of computer files instead of printouts for reduction of resource consumption.

Whenever there is significant change in equipment setting or production scale, internal environmental assessment will be performed by the factories. In addition, the Group conducted regularly external environment assessment against boundary noise level, wastewater discharge, etc. Those assessment evaluated the impact of operations on the environment, and determined to implement the necessary resolution in a timely manner.

## **Environmental training**

For raising the environmental awareness of employees, and reinforcing the Group's competence for implementation of environmental measures, each factory site organized environmental protection trainings and events to employees based on different goals, including waste classification and Earth Day environmental promotion event which were participated by all employees, as well as training on specific topic such as for emission of exhaust gases, handling of chemical leakage, waste management and classification. During the reporting period, there was a total of around 5,000 participants and 83 employees involved in the trainings for specific topics.





#### 3.2 Social and Governance

## 3.2.1 Employment

Apart from complying the local employment regulations of the operating locations, the Group has also established policies to ensure that each employee is given equal treatment as well as their choices and rights are respected.

## **Recruitment and Promotion**

In the recruitment process, the Group did not require the job applicant to disclose any information that is irrelevant to the job position or inapplicable to relevant regulations, such as religion. When making hiring decisions, the Group ensured that job applicants were not discriminated against gender, race, nationality, background, religion, marital status, sexual orientation, citizenship or political views, etc.

The Group treated all employees equally. Decisions regarding hiring, wages, benefits, rewards, promotion and termination were solely based on the employee's educational background, professional qualification and working competence. Both male and female employees were treated equally at work.

## **Wages and Benefits**

The Group ensured that employees were entitled to reasonable remuneration in accordance with their working competence. The composition of their wages and benefits were not affected by their genders.

Based on local employment regulations, the Group paid employees not less than the local minimum wage standard; calculated and paid overtime wages according to relevant regulations; entitled paid holidays as per legal requirements, such as: statutory festive holidays, annual leave and work-related injury leave, etc.

Also the Group arranged employees with appropriate insurance as required by local regulations, such as social insurance and labour insurance, etc.

Other than provision of legally required benefits, the Group also provided additional benefits to reinforce compensation to employees and address the Group's care to employees. According to the employees' needs of different operation sites, different kinds of benefits would be provided, including the additional paid leaves and employee insurance which were not required by laws, incentive bonus (e.g. full attendance bonus), free accommodation, free working lunch, free pick-up by company shuttle bus, training allowance, and other relevant non-legal holidays for caring employees. Some operation sites even provided free-of-charge physical examination to relevant employees which were beyond the legal requirements.

In addition, the Group also supported the education needs of employees and their children by assisting them to enrol to local schools. For example, in Eagle Nice (Yifeng), Company has organized welfare named "Golden Autumn Education Fund" to support those shortlisted high school graduates enrolled in the Group.

During the reporting period, the Group did not identify any violations or receive any complaints regarding the discrimination or recruitment.

As at 31 March 2018 and 31 March 2017, the total number and distribution of the Group's employees were summarized as below:

	Number of Employees		
Gender	2018	2017	
Male	1,866	1,666	
Female	7,186	6,579	
Employment Type			
Full Time	9,050	8,245	
Part Time	2	0	
Age group			
18–30	3,463	3,316	
31–45	4,415	4,091	
46–60	1,166	830	
> 60	8	8	
Total	9,052	8,245	

As illustrated in the table below, the Group's overall employee turnover rate was lower than that of last year for around 17%. The rate in the age group of 46 to 60 was even almost 46% lower than that of last year.

	Average Monthly Employee Turnover Rate (%)		
Gender	2018	2017	
Male	3.13	3.30	
Female	2.19	2.54	
Age group			
18–30	3.69	4.70	
31–45	1.70	1.79	
46–60	1.75	3.24	
> 60	3.33	1.72	
Overall Average	2.30	2.76	



## 3.2.2 Health and Safety

In order to protect the employees' health from operational impacts and prevent the occurrence of safety incidents, the Group has established health and safety system for supervision and implementation of effectively preventive and corrective program. This system included various aspects of management, including: management of fire equipment and fire drills; maintenance and repairing of electrical machinery; management of hazardous materials and wastes; safety education for employees; status in use of protective equipment; and preparedness management of safety incidents.

## Occupational Health and Safety Management at Workplace

The Group conducted comprehensive risk assessment at the factory operations regularly for identifying the improvement plans and objectives of health and safety supervision.

Waste storage sites were assured for compliance with the relevant health and safety requirements, and incompatible wastes were stored separately. Moreover, the essential fire equipment and warning signs were installed and posted respectively.

The Group has defined the rules for using protective equipment and provided personal protective equipment (PPE) to employees free of charge. Furthermore, employees were educated on the correct use of PPE for minimizing the impact to employees' health. PPE included: masks (for protection in cutting area against dust), metal mesh gloves (for cutting operation), finger protectors (installed on special sewing machines), goggles (for protection from spills), and ear-plugs (in areas of high noise level such as the embroidery workshop). Some factories even provided protective belts for workers to wear when moving cargoes (for prevention of waist or back injuries when moving heavy objects).

The Group arranged health examination to employees in hazardous positions for identification of any impact from occupational illness. Some factories even further enhanced the health protection for employees, such as in Maitex (Huilai), the Group has partnered with the county/town hygiene authority to organize people for provision of on-site gynecology examination free of charge to female employees at suitable age. Furthermore, the Group performed regular testing or identified the reliable water sources to assure the drinking water provided by factories in compliance with the hygiene standard. Also, all water consuming equipment under the Group's management were regularly cleaned, maintained and inspected.

All the aforesaid measures demonstrated the Group's commitment on protection of the employees' health and safety. In addition, the Indonesia company of the Group was even awarded in February 2018 for "The Best Health & Safety Committee in Banten Province 2018" given by the Banten Province Governor. This fully proved the Group's dedication and care to employees in the health and safety aspects.

During the reporting period, the Group did not identify any violation against the local regulations pertinent to occupation health and safety. Also, the Group did not identify any work-related fatality and the number of working days lost due to work injuries was summarized as follows:

	2018	2017
Number of work-related fatalities	0	0
Lost days due to work-related injury	846	345

Generally, for the difference in the number of lost days due to work-related injuries as compared with that of last year, it was mainly attributed to inadequate safety management in two factory sites. The relevant factories have conducted the statistics of injury classification and the investigation for cause analysis. Eventually it identified the majority of cases were hand injuries and the main reasons were inappropriate usage of machinery and working attitude. For reinforcing the management for addressing the inadequacies, the relevant corrective actions have been implemented, they included: reinforcement of the training on machine operation prior to job assignment, more stringent supervision of employees, planned replacement of old machinery (e.g. procurement of new machines with better protective devices for replacing the old machines). The goal is to minimize the number of occurrence of work-related injuries in the coming year.

## Management of Employee Communications and Psychological Wellness

Apart from provision of the aforesaid safety management, for maintaining the employees' psychological wellness, every factory of the Group was striving to set up recreational and sports facilities for employees. Also, various activities and competitions were organized regularly in their spare time, such as occupational health and safety competition, annual dinner, Labour Day Model Worker election, The Best Employer election, outreach activities, for enriching employees' leisure time and helping them relax from working pressure.

The Group is concerned about employees and therefore has established communication channels through which employees could seek for advice to those issues that they encountered during work and everyday life. Employees could file appeal or request consultation in form of phone call or written document, through which they could express their objections to current work assignments, management procedures and reward system, etc. as well as the associated psychological distress.





## 3.2.3 Development and Training

The Group has established procedure for formulation of staff training programme, supervision of implementation of the training programme, as well as evaluation of employee competence and training effectiveness.

The Group developed training courses appropriate to the job positions. For example:

- Management personnel: quality-related regulations, management theories and methodologies, etc.;
- Technical personnel: technical knowledge and operational procedures, etc.;
- Inspectors/QC personnel: quality control techniques, testing and inspection methods, etc.

After new employee on board, relevant training was flexibly organized in accordance with competence and experience of the new employee. New employees would be evaluated upon completion of the probation period. In event of failed evaluation result, additional training would be arranged or the employee would be transferred to another job position for alignment of employees' competence and job requirements.

Trainings could be implemented in the following ways or a combination of them, including: internal classroom training, coaching of new employees by veteran worker, external training, invitation of external experts for internal training, etc. Employees who were in special positions (such as electricians, pattern makers and QC staff) could only be on board after they achieved relevant certifications or passed professional assessments.


The Group evaluated the status of training implementation and assessment results in the past year, as well as the forecast in the training needs for response to any operational changes (such as technological changes, new equipment and new quality requirements from customers). Annual training plan is developed in accordance with the evaluation results for promoting employees' career development and sustainable development of the Group's business.

During the reporting period, the total number of the Group's employees participating in training and the total number of training hours completed by the Group's employees were summarized as follows:

	Total number of trained employees		
Gender	2018	2017	
Male	5,328	2,292	
Female	16,223	5,602	
Employee Category			
Senior Management	153	48	
Middle Management	1,420	536	
Junior Employees	19,978	7,310	
Total	21,551	7,894	

	Total number of employees' training hours		
Gender	2018	2017	
Male	4,058	2,310	
Female	15,113	7,890	
Employee Category			
Senior Management	256	281	
Middle Management	1,520	619	
Junior Employees	17,395	9,300	
Total	19,171	10,200	

During the reporting period, the total number of the Group's participants in the training was 21,551 and the total number of training hours completed by the Group's employees was 19,171. As compared with last year, the number of training participants increased by 173%, also the number of training hours increased by 88%. This illustrated the enhancement in the training performance and the Group's dedication in promoting the development of employees.





#### 3.2.4 Labour Standards

The Group does not hire child labor aged below the relevant legal threshold in accordance with local legislation. Therefore, documentation proving age of job applicant and other reliable documentation would be verified during recruitment.

The Group prohibited the use of forced labour in any forms (including prison labour, indentured labour and bonded labour, etc.). The Group never detained an employee's original identity card nor required the employee to pay deposits, nor deducted employee's wage for employment related costs and expenses, such as working visa, medical examination, work permit, and fee charged by recruitment contractor/agency, etc.

In the daily operations, the Group would not force employees to work overtime. All additional work beyond the normal working hours was voluntarily applied by employees and was assured not exceeding the daily overtime limits of the local regulations. In event of any violations, the Group would conduct investigation immediately.

During the reporting period, the Group did not identify any child labour or violations again the labour law.

## 3.2.5 Supply Chain Management

The Group requested the suppliers to abide by the code specified for their implementation. The scope of the code covered the supplier's service performance and product conformity in safety and quality aspects.

As of 31 March 2018, the geographical distribution of the Group's suppliers was as follows. As compared with last year, there was 42 new suppliers in this reporting year and all were appointed by the customers.



	Number of Suppliers		
Geographical location	2018	2017	
China	88	81	
Taiwan	77	59	
Hong Kong	73	61	
Thailand	14	9	
Indonesia	12	15	
Japan	11	9	
Vietnam	10	8	
Korea	9	9	
United States	6	7	
Malaysia	2	2	
France	1	1	
Germany	1	1	
Spain	1	1	
Total	305	263	

In accordance with the quality and technical requirements from the customers, the Group coordinated with the new suppliers on the workflow and monitored the raw materials and semi-finished products in the process. Whenever appropriate, the Group would communicate with customers about the supplier performance and adjusted the criteria for supplier selection and evaluation. For existing suppliers, the Group continuously evaluated their performance and monitored their attributes in product quality, delivery timeliness, problem solving ability, feedback responsiveness and service quality, etc. Except for those unique suppliers as appointed by the customers, the Group's supplier evaluation methodologies generally included testing of product samples, review of quality records, and other appropriate methods that could monitor their compliance performance.



## 3.2.6 Product Responsibility

Through the sophisticated technology and effective quality control techniques, the Group ensures that every product can fulfill the customer's functional requirements and relevant product safety/quality standards such as: AATCC158, AATCC135, AATCC179, AATCC8, and ISO1308. After production, goods are kept in a secure place to prevent theft or smuggling.

The Group has established complaint handling mechanism. Upon receipt of a customer's complaint or request to return the defective products, the case would be handed over to responsible departments for investigation and cause analysis. After verification, corrective actions would be defined and implemented in the specified time frame. Customer would be advised the relevant feedback and the resolution.

During the reporting period, the Group did not identify any customer complaint or violation against regulations pertinent to product responsibility. Also, no product was found to be recalled for safety and health concerns among all products sold.

## **Quality Control of Raw Materials**

The Group carried out incoming inspections according to the reference samples and the sampling standards approved by the customers. It also only purchased those materials supplied with certificates of conformity from third party agencies. Raw materials with metal composition would be undergone testing for verification of metal content. Conforming raw materials would be released for production, whereas non-conforming materials would be handled according to the procedure for handling of nonconforming products.

## **Quality Control of Semi-finished Products**

All semi-finished products were subject to quality control and all cutting pieces were required to go through 100% inspection. Non-conforming cutting pieces were timely replaced with correct colour counterparts. The returned outsourcing pieces were required to go through 100% inspection and needle detection. For non-conforming semi-finished products, the relevant parties were requested to undergo quality improvement.

## **Quality Control of Finished Products**

Development of pre-production samples was required for all products before mass production. Prior to mass production, pre-production meetings were held in all production lines to confirm the manufacturing requirements. The first production sample required approval from both quality and production manager prior to proceeding mass production. During mass production, each finished product was subject to inspection by quality control personnel. Defective products were reworked in a timely manner and then further verified by quality control personnel. Product quality was continuously improved through data analysis of non-conforming products and reliable quality control tools.

Upon completion of manufacturing processes, finished products were sent to testing agencies or customer-approved internal laboratories for verification of their safety and quality. Finished products could only be packed and stored in the warehouse after 100% inspection. Prior to shipment, products were inspected in accordance with the sampling standards specified by customers and only those verified with pass result were allowed for delivery.





## **Product Safety Monitoring**

In order to prevent metallic sharp objects left in the products, all critical production units were designated with metal restricted areas and use of unauthorized metal tools was prohibited in these restricted areas. Metal tools were registered with real names and daily managed on the receipt and delivery. Designated personnel managed all needles and metal tools in locked device, also the replacement of all broken needles was recorded with real names and stored. Products stored in warehouse could only be packed after metal detection.

## **Protection of Intellectual Property Rights**

Customer information would only be internally circulated within the Group, and personnel were prohibited to disclose design information and product specifications of customers to external parties. The Group adopted the following measures to prevent the leakage of customer information.

E-mail accounts were restricted to allow the correspondence only with the designated customers and suppliers. Appropriate access rights were given to those specialised personnel in accordance with the needs. Devices such as USB drives (U drive), mobile phones or laptops were prohibited from accessing information through computers. Computers' USB data transmission and external e-mail correspondence were strictly controlled and non-Group devices were prohibited from accessing the internal network.

Authorization mechanism was in place to ensure only authorized people could read the relevant information. Customer drawings were centrally managed by the Information Technology Department through the assignment of access rights. Product information of customers was centrally managed through the ERP system and only authorized people could access. The Group designated personnel to receive and encrypt customer information, such as design information, confirmed fabric and samples.

The Group has signed confidentiality agreement with all employees. Information security training was provided to those personnel allocated with computers. The training covered computer log-in and change of log-in password, permission on access to shared directories and the precautions, document management, rules of sending and receiving emails, etc. Unauthorized employees and visitors were prohibited from taking photos of the products and relevant photos could not be disclosed to unauthorized personnel.

In addition, the Group respected the intellectual properties of other parties. All commercial software being used in the Group's operations were legal and have been authorised for use.

## **Privacy Protection of Consumer's Information**

Since the products of the Group would not be delivered to consumers directly, it was not necessary to establish a policy for protecting the privacy of consumer's information.





## 3.2.7 Anti-corruption

The Group has established anti-corruption and integrity management system to stipulate the behaviour of all employees, including: not allowed to take advantage of their positions to receive or give bribes and embezzle properties and funds of the Group; not allowed to ask for or accept gifts from suppliers unless they are authorised in accordance with the Group's policy and guideline; required to perform according to the Group's procedures and not allowed to make their own benefits and fraud; not allowed to make use of their positions for undertaking any individual paid activities; and strictly prohibited from making personal gains through procurement process.

Upon recruitment, the Group contracted with employees to abide by business ethics which did not allow any corruption and bribery. The Group also educated employees regularly on business ethics to help raise their awareness on anti-corruption. During the reporting period, each operation site adopted different training themes and styles for promoting the message of anti-corruption. These included in employee's orientation training, training on company's regulations and discipline, specific training for topics of anti-corruption and anti-bribery. The table below illustrated the anti-corruption training performance achieved by various operation sites.

Anti-corruption training performance	2018
Number of training participants	3,782
Number of training hours	4,162

The Group required that the employees involved in the procurement process should avoid situations in conflict of interest that may affect their fair and impartial decisions. This included prohibition to interfere the selection of suppliers and contractors through their positions while not following the appropriate procedure (such as quotation comparison and tendering).

For materials that were not specified by customers, procurement was generally undertaken by comparing three suppliers against the evaluation criteria on product quality, price and the other Group's requirements.

For approval process of service contracts, the Group has defined the authorities for review and approval. The monetary amount of the contract would determine the level of authority for review and approval of the particular contract.


The Group would also regularly conduct assessment of corporate governance and corruption risks, as well as non-financial internal controls and risk management.

Moreover, for protection of the shareholders' interests, the Group appointed an independent third party to audit the Group's financial accounts in order to ensure accurate and adequate financial supervision of the accounts.

## **Whistle-blowing Process**

The Group has set up internal communication mechanism to collect employees' opinions through e-mails, telephones, suggestion boxes and WeChat platform, etc., and complaint/appeal channel has also been established. In event of suspicion/incident related to business ethics, corruption or bribery, employee could file the case to management through e-mail, hotline, corporate WeChat, etc. The management team would investigate the case and identify the cause of the case. The management should take appropriate measures to solve the issue if problems are found.

During the reporting period, the Group did not identify any legal violation or complaint related to corruption.





## 3.2.8 Contribution to the Community

The Group was striving to participate in community activities. Through a wide range of communication channels, good relationship with the nearby communities and social organizations has been established so that the Group can be aware of the community needs and timely respond and contribute to the society. The Group has been seeking the opportunities for supporting development of the local communities, they included improving the employment opportunities of the local resident, such as in Indonesia, the Group has collaborated with the local village head for recruitment of employees.

Villagers were arranged in training centre to acquire the sewing skills for garment production before the employment. This arrangement not only could provide the new workforce for the Group, and more importantly help the local resident to acquire the sewing skills. Furthermore, the Group has actively supported environmental protection, education, and other social activities. Key community activities participated by the Group during the reporting period are shown as below:





Responsible region	Name of Activity	Organiser	Description of Activity	Date of Activity
Yumei (Shantou)	Hanjiang Hiking Day	Shantou Outdoor Activities Association	Through the wild hiking activity, it advocated environmental protection and low carbon living.	April 2017
Eagle Nice (Yifeng)	Nursing Home Visit	The Group and Tangpu Town Government	Visiting the elderly and sponsoring in-kinds	May 2017
Eagle Nice (Indonesia)	Independent Day Celebration Competition	Labour Union	Sponsored labour union to organize footwall and volleyball competitions	August 2017
Eagle Nice (Indonesia)	Eid al-Adha Ceremony	Local Government	Sponsored the government to host the ceremony in the local mosque for public participation	September 2017
Maitex (Huilai)	Poverty Alleviation Event	The Group	Sponsored rice and oil to families in poverty of Pingtian and Guandu villages	January 2018